EXECUTIVE SUMMARY

2420 NW 66th Ct | Gainesville, FL 32653





OFFERING SUMMARY

| Lease Rate: | \$12.00 SF/yr (Gross) |
|---------------|-----------------------|
| Available SF: | 3,125 SF |
| Year Built: | 1999 |
| Zoning: | 12 |

PROPERTY OVERVIEW

Conveniently Located in Northwest Gainesville, this space sits within the highly desired Northwood Commercial Park. This space offers 700 SF of office which includes reception, conference room and an office. The remaining 2,400 SF of warehouse includes a roll up door and ample room for storage.

PROPERTY HIGHLIGHTS

- Northwood Commercial Park
- Access to Hwy 441
- Favorable Zoning
- 3-Phase Power
- 10' Roll-Up Door

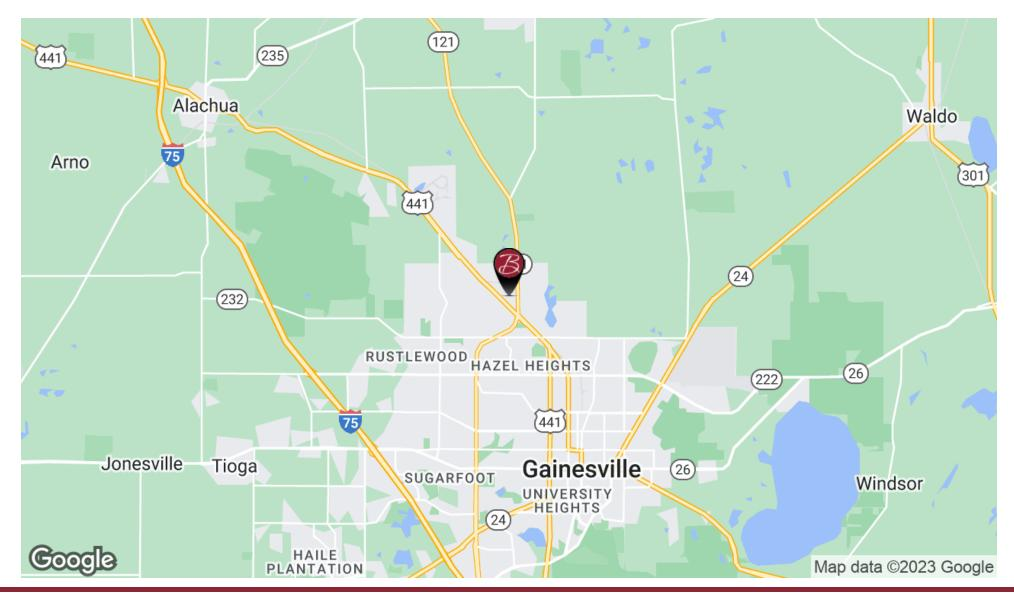


FOR MORE INFORMATION:



LOCATION MAP

2420 NW 66th Ct | Gainesville, FL 32653



FOR MORE INFORMATION: Eric Ligman

Director

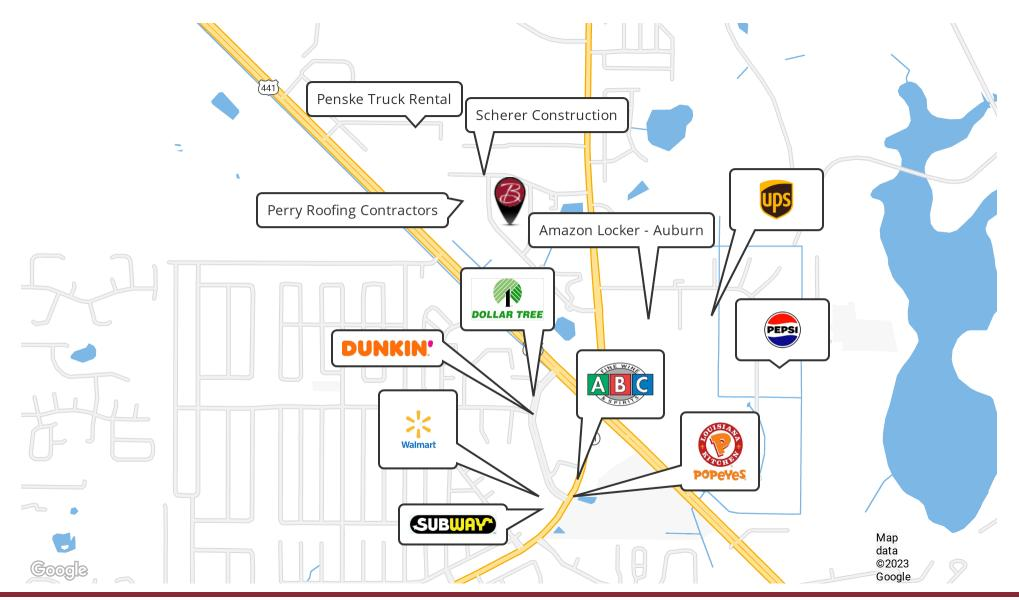


352.256.2112 ericligman@bosshardtrealty.com



RETAILER MAP

2420 NW 66th Ct | Gainesville, FL 32653




FOR MORE INFORMATION: Eric Ligman





OFFICE

2420 NW 66th Ct | Gainesville, FL 32653



FOR MORE INFORMATION: Eric Ligman





WAREHOUSE

2420 NW 66th Ct | Gainesville, FL 32653



FOR MORE INFORMATION:

Eric Ligman



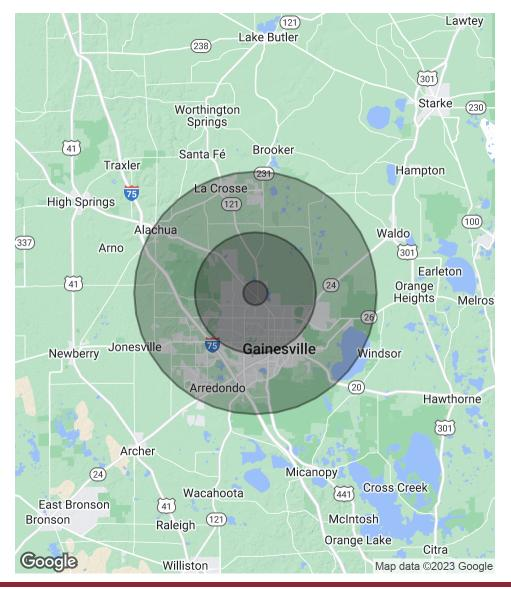


DEMOGRAPHICS MAP & REPORT

2420 NW 66th Ct | Gainesville, FL 32653

| POPULATION | 1 MILE | 5 MILES | 10 MILES |
|---|------------------------|--------------------------|---------------------------|
| Total Population | 3,509 | 84,207 | 215,305 |
| Average Age | 29.4 | 36.5 | 34.5 |
| Average Age (Male) | 23.3 | 35.2 | 33.4 |
| Average Age (Female) | 33.6 | 38.5 | 35.7 |
| | | | |
| | | | |
| HOUSEHOLDS & INCOME | 1 MILE | 5 MILES | 10 MILES |
| HOUSEHOLDS & INCOME Total Households | 1 MILE 1,601 | 5 MILES 38,676 | 10 MILES 96,312 |
| | | | |
| Total Households | 1,601 | 38,676 | 96,312 |

* Demographic data derived from 2020 ACS - US Census





FOR MORE INFORMATION: Eric Ligman

